
# Welcome to Reception at Palmers Cross Primary School



## Elston Hall Learning Trust















Supporting Learning Inspiring Achievement

## Palmers Cross Leadership Team



Mr D Nicholls

Headteacher



Mrs S Harper

Early Years & KS1 Assistant Head



Mrs J Preece

KS2 Assistant Head

## Palmers Cross Primary School

Windermere Road, Tettenhall, Wolverhampton, West Midlands WV6 9DF

#### Inspection dates

12 to 13 February 2019

Overall effectiveness	Good
Effectiveness of leadership and management	Good
Quality of teaching, learning and assessment	Good
Personal development, behaviour and welfare	Good
Outcomes for pupils	Good
Early years provision	Good

## Today's Meeting

- Meet some of the staff within school
- Find out about your child's transition into school
- An insight into the EYFS curriculum and baselining
- Give an idea as to what the year ahead may be like
- Look at a typical day in Reception
- Complete admission paperwork
- Questions Please feel free to contact the school office on 01902 558322 or Email: Office@palmers.org.uk

## Teaching Staff in Early Years

Mrs Harper
Assistant Headteacher Early Years & KS1
Early Years Teacher

Mrs Kendall
Early Years HLTA

Supporting Teaching Assistants

## **Attendance**

- Attendance is tracked weekly as part of our safeguarding of pupils
- If your child cannot attend school, we would be grateful for a telephone message on the first day of absence.
- Medical evidence to be provided if possible.



## **School Nurses**

Our school nurses are located at Pendeford Health Centre.

The main contact for Palmers Cross is Jo Cotterill

If you wish to contact them regarding your child's health please call 01902 444531.



## **Transition Programme**

**Nursery Calls** 

**Nursery Visits** 

**Home Visits** 

#### **Transition Sessions:**

Stay and Play for those not attending our Nursery

```
Monday 17<sup>th</sup> July 1pm – 2:30pm
```

Transition sessions

Tuesday 5<sup>th</sup> or Wednesday 6<sup>th</sup> September 9 – 12pm Thursday 9am-1pm half day with lunch

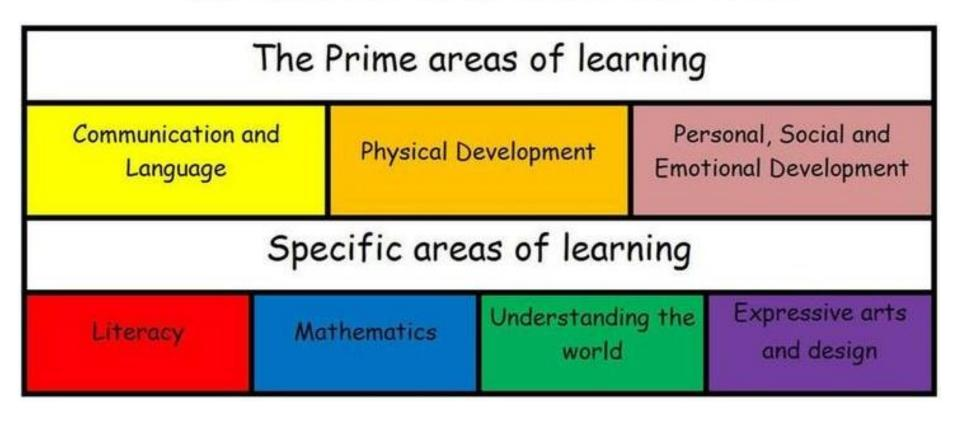
First full day Friday 16<sup>th</sup> September

## **Transition Programme**

	Monday	Tuesday	Wednesday	Thursday	Friday
	4 <sup>th</sup> September	5 <sup>th</sup> September	6 <sup>th</sup> September	7 <sup>th</sup> September	8 <sup>th</sup> September
Week 1	INSET	9am — 12pm Group 1 to attend school	9am — 12pm Group 2 to attend school	9am — 1pm ALL children to attend school With lunch provided	8:45am — 3pm <b>ALL</b> children to attend school for their first full day
Week 2	11 <sup>th</sup> September	12 <sup>th</sup> September	13 <sup>th</sup> September	14 <sup>th</sup> September	15 <sup>th</sup> September
	ALL children in school for full days each day				



## The Early Years Foundation Stage Curriculum



A new curriculum was put in place from September 2021. The areas of learning will remain the same as they have in previous years. Changes are based on the coverage of learning.

#### Characteristics of Effective Learning

#### Playing and Exploring - Engagement



- Finding out and exploring
- Playing with what I know
- Being willing to 'have a go'

#### Active Learning - Motivation




- Being involved and concentrating
- Keeping trying
- Enjoying achieving what I set out to do

#### Creating and Thinking Critically - Thinking



- Having my own ideas
- Making links
- Choosing ways to do things




The characteristics of effective learning describe factors which play a central role in a pupil's learning and in becoming an effective learner. They are vital elements of support for the transition process from EYFS to year 1. The characteristics of effective learning run through and underpin all 7 areas of learning and development. They represent processes rather than outcomes.

Information about the pupil's characteristics of effective learning gives year 1 teachers vital background and context about their next stage of development and future learning needs.

A Typical School Day

Time	Activity
8:30 – 8:50	Children enter Reception through the classroom door and begin quiet fine motor activities. Registration
8:50 - 9:05	Assembly (May not be until later in the year)
9:05 – 9:30	Phonics
9:30 – 10:30	English
10:30 - 10:45	Circle time: Fruit and milk
10:45 – 11:30	Topic and Child Initiated Learning
11:30 – 12:00	Phonics
12:00 -12:45	Lunch time
1.00 - 2.00	Maths
2.00 – 2:45	Topic and Child Initiated Learning
2:45 – 2:55	Story time
2:55 – 3:00	Children gather their belongings ready to leave school via the classroom door.



## **TEN TOWN**



## Dimensions



#### The 4 Cs

- Communication
- Conflict
- Culture
- Conservation



## The Year Ahead

Theme 1	Theme 2	Theme 3	Theme 4	Theme 5	Theme 6	Theme 7	Theme 8	Theme 9
Humpty	Culture	Tell us a	Christmas	Let's	Jurassic	What on	Ticket to	Under
& Friends	Fortnight	Story		Play	Park	Earth	Ride	the Sea

- Theme days
- Trips



Each term you will be sent a curriculum overview which will provide you with that terms learning.

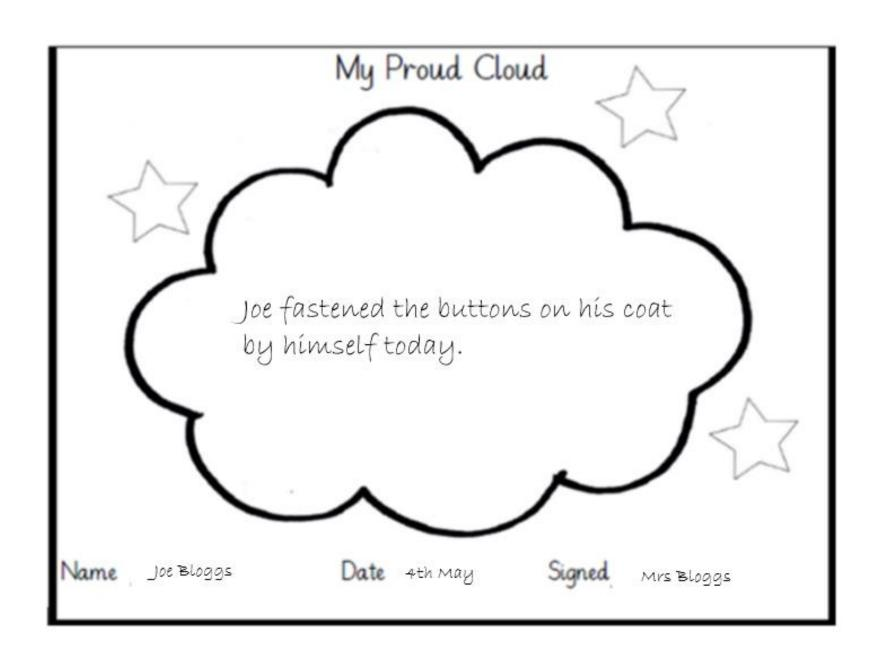
These will also be available on the school's website. <a href="http://www.palmerscross.org.uk/">http://www.palmerscross.org.uk/</a>

### Assessment

- Government statutory baselines will take place during first half term completed with class teacher. This is a set of simple tasks completed under observation and assessed against the age development bands.
- Throughout Reception, as part of the learning and teaching process, each child's development is regularly assessed against the Early Learning Goals and developmental age bands across the seven areas of learning.
- The assessments are based on observations by the Reception and EYFS staff, knowledge of the whole child and discussions with parents. This is placed in the Teacher's Assessment file.
   Examples and steps of the children's learning is gathered together within key subject areas to create their own 'Learning Journey'.



There are three parents consultation evenings throughou the year but please feel free to speak to us at any time if you have any queries.



## School Uniform

#### **Uniform**

Blue shirt or blue polo shirt
Grey skirt/trousers/pinafore
Navy cardigan/jumper
School tie with shirts (elastic KS1, non-elastic ks2)
White, black or grey socks/tights
Optional summer – blue gingham summer dress,
grey shorts

#### PE kit


Navy shorts
Blue t-shirt
Black pumps
Outdoor trainers
Colder months – Navy joggers



https://www.crestedschoolwear.co.uk/

## Supporting your child at home

- Helping your child at home booklet
- Open door policy
- Parent workshops
- Website





## Questions

Please feel free to contact the school office:

Email: Office@palmers.org.uk

Tele: 01902 558322

## We look forward to meeting your children.

Thank you for coming.